

Transforming Today's Students Into Tomorrow's Global Leaders!



Bridge Gate Community School will promote knowledge, wisdom, and understanding to all stakeholders that empowers success in our global society.

The mission of Bridge Gate Community School has four components.

- 1. Prepare students with 21st Century skills including using informative and communications technology (ICT) to gather and assess information, collaborate, be innovative, think critically and solve problems, promote knowledge, wisdom and understanding to all stakeholders that empowers success in our global society.
- 2. To achieve this goal, the teaching and learning culture must build positive relationships with all students and their families in order to gain trust and respect while providing an opportunity for active engagement and adapting programs and practices to achieve full student potential.
- 3. Create a productive learning environment featuring nontraditional methods of instructional delivery and high expectations that involve parents and families.
- 4. Ensuring students reach their full potential, are prepared to be successful in life after graduation and enter a global society that requires being trained in the utilization of various technological tools.

Sponsor Statement

Educational Resource Consultants of Ohio, Inc., (ERCO) sponsor of the school, is legally mandated to provide oversight, monitoring and technical assistance. All community school sponsors are required to submit a written report of the evaluation results of the school's academic, financial, and organizational performance as well as the school's legal compliance to the Ohio Department of Education. This report must be made available to parents of students enrolled in the community school by November 30th of each year (OAC3301-102-05 (A) (3)). An annual report regarding the performance of this school and other schools under the sponsorship of ERCO will be posted on our website www.ercoinc.org no later than November 30th of the current school year. Parents are urged to review this report, as well as other monitoring and evaluation reports concerning the school. These reports are available at the school, or the sponsor's office. The reports are generated to provide you with a full comprehensive understanding of the school's performance.





Each year, the number of students who enter school with circumstances in their lives that inhibit their educational success are increasing. Bridge Gate Community School believes that we need to Be THE School that each individual student requires. Each student needs something different out of school and it is our belief that each student is a unique person with individual needs. These individual needs must be met prior to becoming a successful student.

School Administration



Randall Printup

Administrator

Bridge Gate Community School
Elementary Campus
3850 Sullivant Ave.
Columbus, OH 43228



Michael Martin
Administrator
Bridge Gate Community School
4060 Sullivant Ave.
Columbus, OH 43228



School Board

Mohamud Dallin *Board President*

Dr. Ayan Osoble *Director*

Mr. Neal Barkin
Board Vice President

Abass Abubakar *Board Secretary*

Mohamud Abdi *Board Treasurer*



Financial Statement

 FTE:
 218.22

 Total Operating Revenues:
 \$2,351,649.68

 Total Operating Expenditures:
 \$3,307,650.24

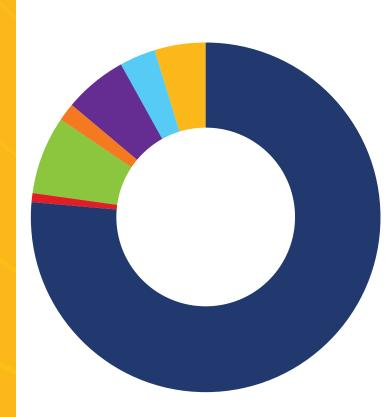
 Total Federal Grants:
 \$1,006,750.05

 Total Assets:
 \$229,263.54

 Total Liabilities:
 \$52,676.07

Presentation Excludes GASB 68
Amounts Obtained From June 30, 2023 Board Financial Reports- Unaudited

Demographics Chart



Demographic Categories	Percentage of Students
African American	163
Asian/Pac. Islander	1
Hispanic	15
 American Indian/Native Al 	askan 2
Multiracial	11
• White, Non-Hispanic	6
Not Specified	9

Attendance

Rate

78.4%

School

Achievement

Highlights

- Community Service ProjectsParticipation in all Westgate Park Community Events
- Local Football practices (Mon-Th)
- Food Bank
- Book bag giveaway
- Carnival

New Arts Programs

- Art Project (Mural)
- Eagles Nest (Fun game room)

Academic Growth Incentives

- Wall of recognition for proficiency
- Dojo points
- Field Trips

School Events

- Kings Island
- Food Banks
- Zoo
- Book bag giveaways Skating Rink
- Field Day Park picnic

Ron Clark House System

New student spin. Friday house day so everyone wears their shirts.

Monthly pep rally where each house competes for the trophy.

DOJO used in conjunction with PBIS for behaviors.

This system works well in our school, students are excited to compete and work hard to earn points for their house. They take a lot of pride in their houses and treat it as their family.

Community Partnerships

- OSU students came and had a Robotics class with our 5th and 6th
- OSU Engineering department also came and did projects with all
- Partnered up with District Attorneys office for children who have been through trauma.

New Sports Programs

Basketball Team









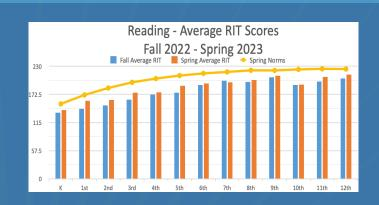
By the end of 2024, teachers/staff will be provided with a formal process for a Professional Learning Community Plan that includes tailored procedures, development, and strategies, that will decrease teacher turnover and increase student achievement by one proficiency level, as measured by MAP RIT score growth.

By the end of the 2023-24 school year, 50% of students will score proficient or better on the ELA and Math state assessments or will demonstrate at least 1.5 years of growth annually on the NWEA Map test for ELA and Math. 50% of K-2 students will move to on-track status on the NWEA Map test for Reading and Math.

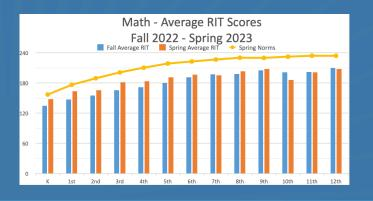
By 2024, the school will create and maintain a comprehensive plan for engaging, students, parents and community partners resulting in an overall attendance percentage of 93% and a decrease in suspensions by 10% and office referrals by 20%.

Academic Testing

Bridge Gate	Fall	Spring	
Reading	Average RIT	Average RIT	Spring Norms
K	135.2	140.6	153.09
1st	143.3	159.2	171.4
2nd	150.1	160.9	185.57
3rd	162	176	197.12
4th	172	176.7	204.83
5th	176.2	189.9	210.98
6th	191.5	195.1	215.36
7th	200.6	196.9	218.36
8th	198.1	202.2	221.66
9th	207.3	210.5	221.4
10th	191.7	192.1	223.51
11th	198.8	207.9	224.71
12th	205.3	212.8	224.33



Bridge Gate	Fall	Spring	
Math	Average RIT	Average RIT	Spring Norms
K	134.8	147.7	157.11
1st	147.3	163.4	176.4
2nd	155.1	165.4	189.42
3rd	165.6	181.3	201.08
4th	171.5	183.4	210.51
5th	180	191.4	218.75
6th	191.5	196.5	222.88
7th	197.1	195.5	226.73
8th	198.1	203.4	230.3
9th	205.5	207.9	230.03
10th	201.5	185.8	232.42
11th	202.2	201	234.25
12th	210	207.7	234.19



State Report Card









3850 Sullivant Avenue Columbus, OH 43228 614-279-6000 4060 Sullivant Avenue Columbus, OH 43228 614-501-3820

www.bridgegateedu.org

@BridgeGateElementary

f @Bridgegatewolfpack